TECHNICAL SPECIFICATIONS



RSH1(B,Q)E Series

High Efficiency Heat Pump 14 SEER Residential System 2 – 4 Ton Capacity

The RSH1(B,Q)E Series of heat pumps offers exceptional performance. The unit, when combined with our engineered coils or air handlers, offers a full line of quality, split system cooling equipment.

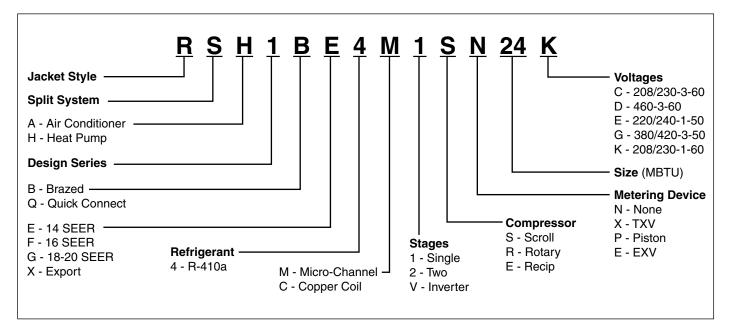


FEATURES and BENEFITS

- **Designed Using Galvanized Steel:** With a polyester urethane coat finish, it passes 950 hours of salt spray per ASTM Std. B117.
- Permanently Lubricated Motor A heavy duty PSC motor for long lasting reliability and quiet operation. Requires no maintenance and is completely protected from rain and snow.
- **Composite Base Pan** Absorbs sound and is corrosion resistant. Composite is also stronger and lighter than steel.
- Louvered Condenser Guard Durable metal guard protects the coil from yard hazards and extreme weather.
- Removable Top Grille Assembly Allows ease of service from the top without disconnecting fan motor leads.
- High Pressure Switch Protects against abnormally high system pressures. Auto-reset feature prevents nuisance service visits.
- Liquid Line Filter Drier–RSH1QD-Factory installed; RSH1BD-Field installed
- **One Piece Top/Orifice** Designed for maximum airflow and quiet operation.
- Five Minute Restart Time Delay When the unit shuts down, a five minute delay keeps the unit from restarting, eliminating the highest cause for compressor failure.
- Easy Compressor and Control Access Designed to make servicing easier for the contractor, access panels are provided to all controls and the compressor from the side of the unit.
- Fixed Orifice Integrated in liquid line service valve for easy change-out.
- **Micro-Channel Coils** All aluminum coils in all models which provides high corrosion resistance.
- Servicer-Friendly Jacket: Side panels can be easily removed and replaced without removing the top grill.

- 2 ------

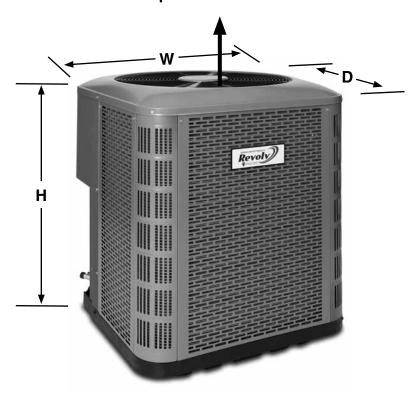
MODEL IDENTIFICATION CODES



DIMENSIONS AIR CONDITIONER OUTDOOR SECTION

RSH1(B,Q)E	24K	30K	36K	42K	48K
Н	33.25	41.25	45.25	45.25	45.25
W	31.75	31.75	31.75	31.75	31.75
D	31.75	31.75	31.75	31.75	31.75

Air Discharge Allow Adequate Clearance for Airflow



PHYSICAL AND ELECTRICAL SPECIFICATIONS / OUTDOOR UNITS 14 SEER — High Efficiency — Single Phase

Model Number RSH1(B,Q)E		24K	30K	36K	42K	48K				
	Volts-Cycles-Phase	Volts-Cycles-Phase (1)		208/230-60-1						
Electrical Data	Total Amps	Total Amps		13.7	15.1	19.4	21.3			
Electrical Data	Max. Overcurrent F	Max. Overcurrent Protection (2)		25	30	40	45			
	Min. Circuit Ampac	Min. Circuit Ampacity		16.9	18.6	23.9	26.3			
		Туре	PSC							
	Fan Motor	Amps	0.9	0.9	1.0	1.5	1.5			
		HP	0.13	0.13	0.20	0.25	0.25			
	Compressor Data	RLA	13.4	12.8	14.1	17.9	19.8			
	Compressor Data	LRA	58.3	64.0	77.0	112.0	109.0			
Refrigerant suction line O.D. 0-24		0-24 ft.	3/4"	3/4"	7/8"	7/8"	7/8"			
NOTE: Liquid line is 3/8" O.D. for entire length."		25-39 ft.	3/4"	3/4"	7/8"	7/8"	7/8"			
		40-75 ft.	3/4"	3/4"	7/8"	7/8"	7/8"			
Annual Mainht	(16.5.)	Net	190	198	215	248	249			
Approximate Weight (lbs.)		Ship	201	210	228	262	262			
Sound Rating db		75	75	76	79	79				

(1) Operating Voltage Range: 187v min. - 253v max.

(2) HACR Type Circuit Breakers may be used.

(3) Requires 7/8" to 1-1/8" reducer from line to unit.

Notes:

Additional charge for line sets above 15 feet.

Values based on suction line as follows with 3/8" liquid line.

a) 3/4" = 0.6 oz. per additional foot.

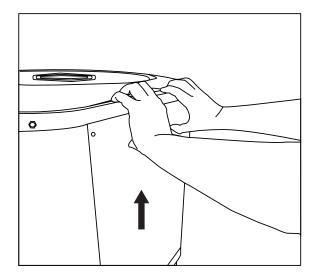
b) 7/8'' = 0.7 oz. per additional foot.

c) 1 1/8'' = 0.8 oz. per additional foot.

RSH1(B,Q)E ACCESSORIES

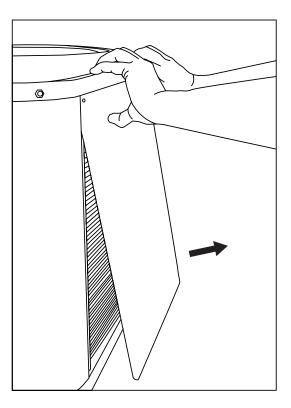
Description	Part Number
Start Assist Kit - Provides additional starting torque for the compressor motor when operating with low line voltage or high operating temperatures.	912933
Fan Delay Kit (TDR) - 80-second fan delay.	918476
Insulated Pre-Charged Line Sets - A line set consists of a liquid line, an insulated suction line, service gaugeports, and the quick-connect coupling. 15, 20, 25, 30, 40, and 50 ft. lengths are available. Lines are factory pre-charged such that no additional refrigerant charge is required on matched systems.	
Outdoor Thermostat - Two-stage logic provides ability to lock out electric strips down to balance point and bring on in stages.	913852

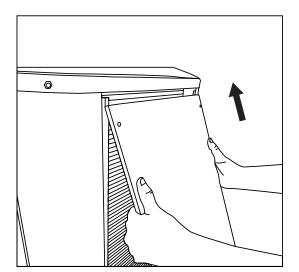
PANEL REMOVAL AND REPLACEMENT INSTRUCTIONS

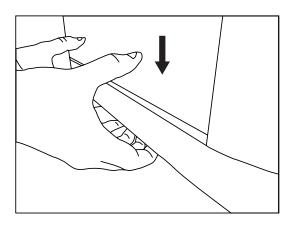


Removing Panels:

- 1. Remove screws.
- 2. Pull up on panel.
- 3. Rotate bottom of panel out.
- 4. Pull panel off.







Reinstalling Panels:

- 1. Place panel back in towards top of unit.
- 2. Rotate bottom of panel inwards.
- 3. Push panel down until it fills gap at bottom of unit.
- 4. Replace screws.

5 -

14+ SEER — High Efficiency — Single Phase

With RG1 & RG7 Gas Furnace									
Outdoor Unit	Indoor Unit	Coil Height	BTUH	SEER	EER	Heating Capacity BTUH @ 47° F	HSPF	CFM	
RSH1BE4M1SP24K	C8(B,D)AMX24U-B	18"	23600	14	11.5	22600	8.2	980	
RSH1BE4M1SP30K	C8(B,D)AMX30U-B	18"	28000	14	11.5	28000	8.5	1200	
RSH1BE4M1SP36K	C8(B,D)AMX36U-B	18"	34000	14	11.5	34000	8.5	1200	
RSH1BE4M1SP42K	C8(B,D)AMX42U-B	24" *	40500	14	11.5	42500	8.5	1355	
RSH1QE4M1SP24K	C8QAMX24U-B	18"	23600	14	11.5	22600	8.2	810	
RSH1QE4M1SP30K	C8QAMX30U-B	18"	28000	14	11.5	28000	8.5	980	
RSH1QE4M1SP36K	C8QAMX36U-B	18"	34000	14	11.5	34000	8.5	1200	
RSH1QE4M1SP42K	C8QAMX42U-B	24" *	40500	14	11.5	42500	8.5	1355	

*Requires 922594 M1/M7 24" Coil Box

With RE9 Furnace										
Outdoor Unit	Indoor Unit	Coil Height	BTUH	SEER	EER	Heating Capacity BTUH @ 47° F	HSPF	CFM		
RSH1BE4M1SP24K	C8(B,D)AMX24U-B	18"	23600	14	11.5	22600	8.2	980		
RSH1BE4M1SP30K	C8(B,D)AMX30U-B	18"	28000	14	11.5	28000	8.5	1200		
RSH1BE4M1SP36K	C8(B,D)AMX36U-B	18"	34000	14	11.5	34000	8.5	1200		
RSH1BE4M1SP42K	C8(B,D)AMX42U-B	24"	40500	14	11.5	42500	8.5	1355		
RSH1BE4M1SP48K	C8(B,D)AMX49U-B	28"	46000	14	11.5	47000	8.5	1460		
RSH1QE4M1SP24K	C8QAMX24U-B	18"	23600	14	11.5	22600	8.2	810		
RSH1QE4M1SP30K	C8QAMX30U-B	18"	28000	14	11.5	28000	8.5	980		
RSH1QE4M1SP36K	C8QAMX36U-B	18"	34000	14	11.5	34000	8.5	1200		
RSH1QE4M1SP42K	C8QAMX42U-B	24"	40500	14	11.5	42500	8.5	1355		
RSH1QE4M1SP48K	C8QAMX49U-B	28"	46000	14	11.5	47000	8.5	1460		

All ratings are with time delay relay.

See current AHRI Directory for certified combinations and ratings. www.ahridirectory.org

7 —











GENERAL TERMS OF LIMITED WARRANTY

For complete details of the Limited Warranty, including applicable terms and conditions, see your local installer or contact the Style Crest[®] warranty department for a copy.

Before purchasing this appliance, read important energy cost and efficiency information available from your retailer. Specifications and illustrations subject to change without notice and without incurring obligations. Printed in U.S.A (03/2019